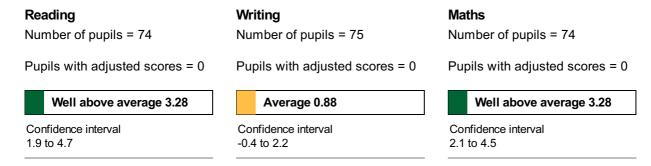
## This is the ASP default view

# **Garden Suburb Junior School** (URN: 101281)

#### Key stage 2

This is provisional data for 2017/18. Any amendments made to this school's data will be reflected when we re-publish the data in a few months. National and local authority benchmarks may also change. Until these changes take effect, you may see differences between data on ASP and Compare school and college performance.

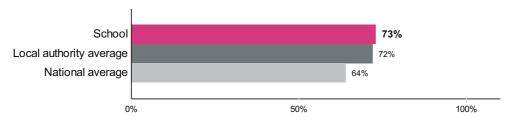
# Progress in reading, writing and maths



# Reading, writing and maths combined

## Percentage of pupils achieving the expected standard or higher


Number of pupils = 89



Percentage achieving the expected standard or higher

#### Percentage of pupils achieving the higher standard

Number of pupils = 89

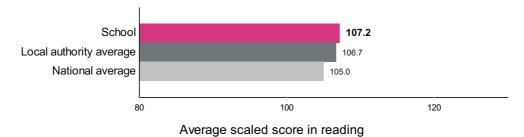


Percentage achieving the higher standard

# Average scaled score in:

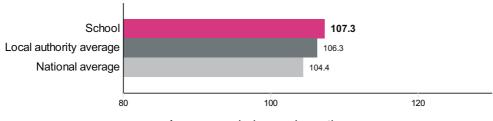
## Reading

Number of pupils = 89



### **Maths**

Number of pupils = 89



Average scaled score in maths