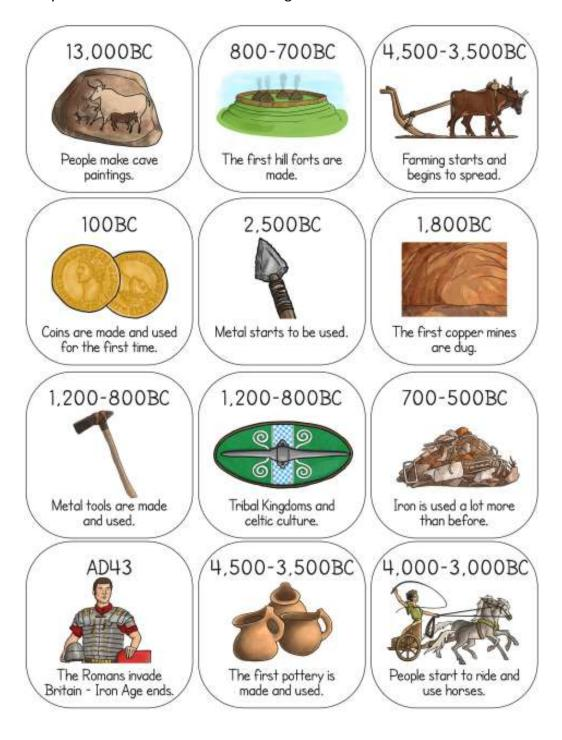
Year 3 Summer 2 Week 7 Day 5 History

To show my learning

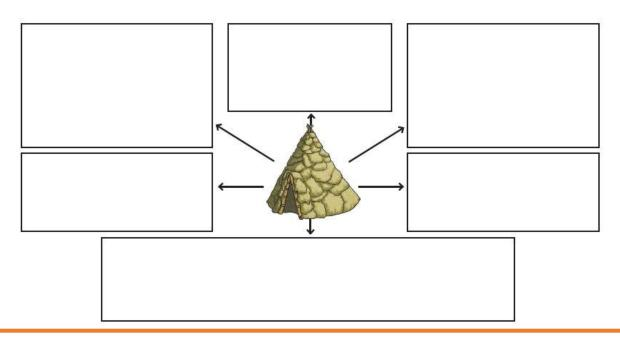
After a very exciting term learning all about the Stone Age, it is now time to showcase your fabulous knowledge showing off everything you have learnt. Watch the video link below to help remind you key things we have covered this term.

https://www.youtube.com/watch?v=cE6OeRZB Wc

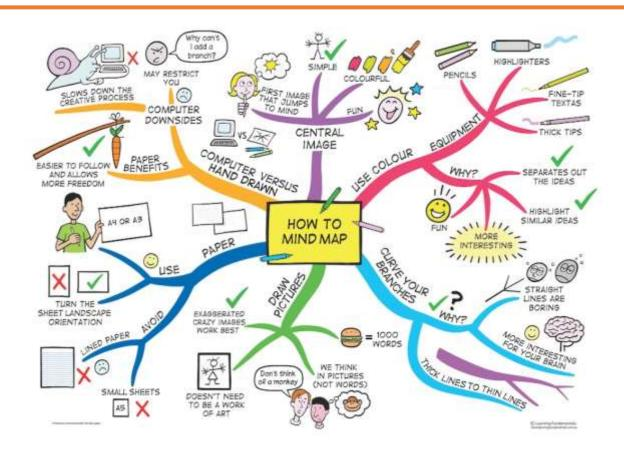
<u>Task 1-</u> Revision: Order these key events from oldest to most recent to create a timeline of the Stone Age period in your home learning books. You could draw a straight line across a double page spread and then plot these key events on the timeline in chronological order.



<u>Task 2</u>- In your home learning books, draw a mind map (like below) to write down as many facts as you can remember learning this term. Use the prompt questions underneath the mind map example below to help you. (Remember this is about what YOU have learnt this term and nobody else).



- 1) When did the Stone Age Start? (Name the 3 time periods)
- 2) What did people in the Stone Age eat?
- 3) What are cave paintings?
- 4) What is a hunter-gatherer?
- 5) What did a person in the Stone Age wear?
- 6) What types of houses were there during the Stone Age?
- 7) What jobs did people have?



Answers to Task 1

