




Miss Miley- 4G Mr McGwinn- 4S Mrs Margolis - 4J

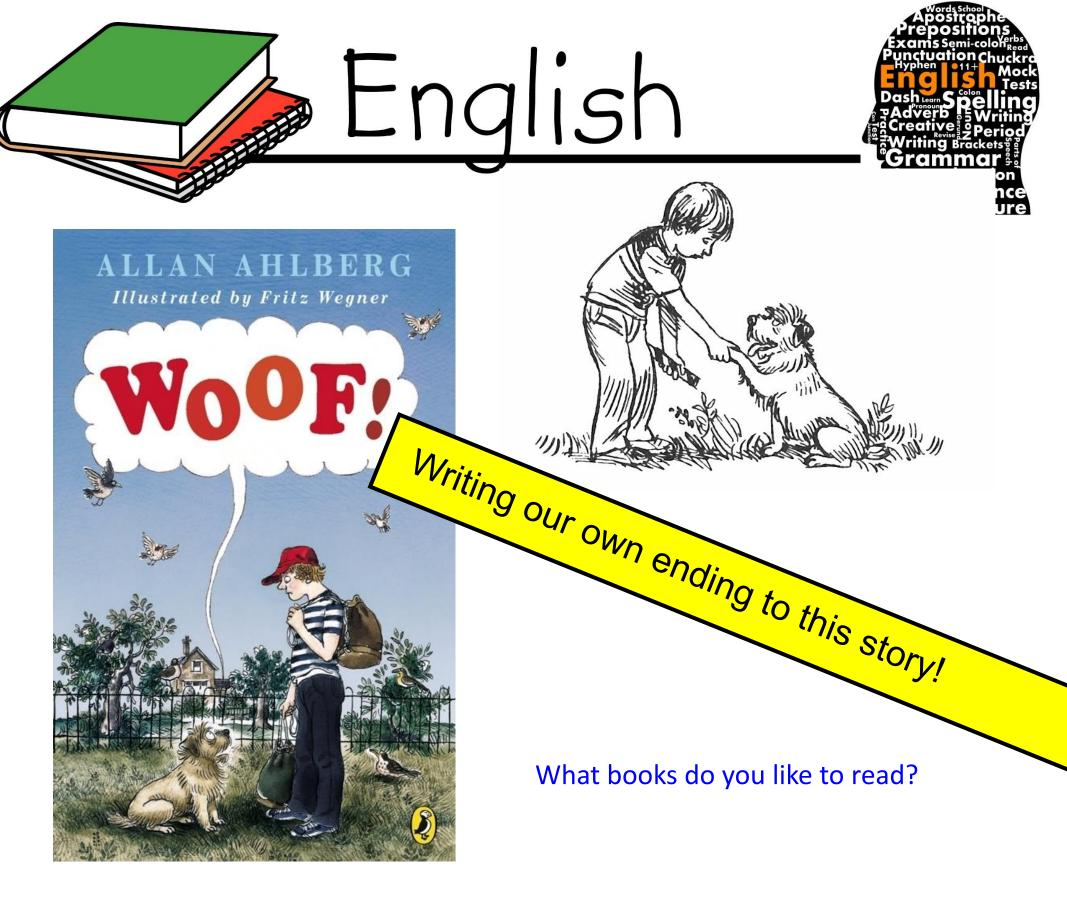


In Year 4 we will be learning about some exciting topics!



September 2020						
Sunday	Monday	Tuesday	Wednesday	Thursday	Friday	Saturday
		1	2	3	4	5
				🖌		

First day back!



### Writing information texts about animals






#### What are your favourite animals?

### Information text



What impact did Ruby Bridges have on children's education in America?

Ruby Bridges



X	1	2	3	4	5	6	7	8	5	10	11	12
١	1	2	1	4	\$	6	1	8	9	10	11	12
2	Ż	4	6	8	10	12	34	16	18	20	22	24
3	3	6	9	12	15	38	21	24	27	30	33	36
4	4	1	12	16	20	24	28	32	36	40	64	48
5	5	10	15	20	25	30	35	40	45	50	55	60
6	6	12	18	24	30	36	42	48	54	60	66	72
7	7	14	21	20	15	42	ł	56	63	70	77	84
8	8	16	24	32	40	48	56	64	72	80	88	źć
9	9	18	27	36	朽	54	63	n	81	90	93	106
10	10	20	30	43	50	60	70	80	90	100	110	120
11	11	22	33	44	55	66	η	88	99	110	121	132
12	12	24	36	4	60	72	84	96	)08	120	172	344

## <u>Maths</u>

Place Value

Addition and subtraction

Perimeter and Area

Multiplication and division

Times tables






	· · ·	wanted to
Perimeter	ow ab r	Area
	and	



#### Living things and their habitats



Grouping Food Chains



What interests you in how our amazing planet works?



### Do you know when the Romans came to this country?

### Art: Mosaics



## The Romans

Home



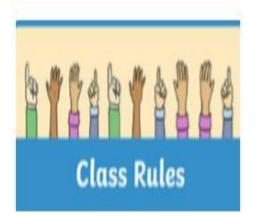
Soldiers



Battle Invasion

Clothes

## RE, P.S.H.E and Philosophy



'Keep Calm' corner






Friendships and working together as a community

Attitude to learning


Understanding religious special places




Physical and mental wellbeing








copy and paste



We are artists








# Bridget Riley

# tessellations



grouping shapes



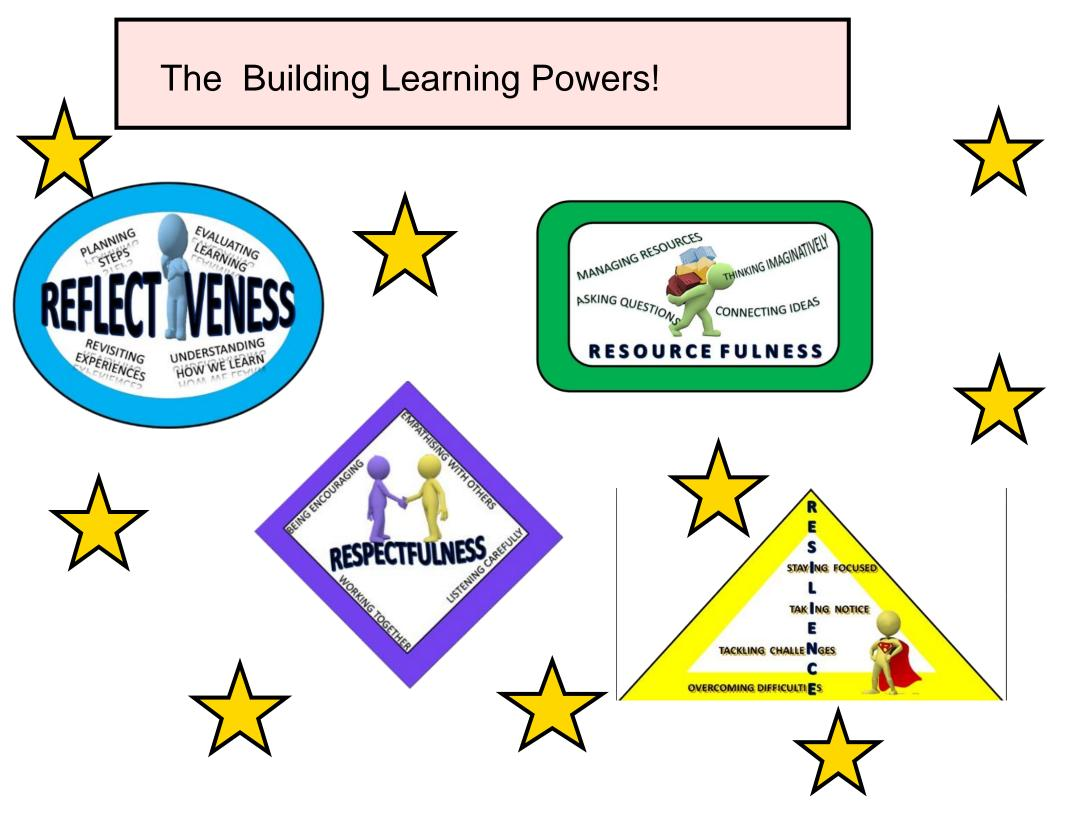


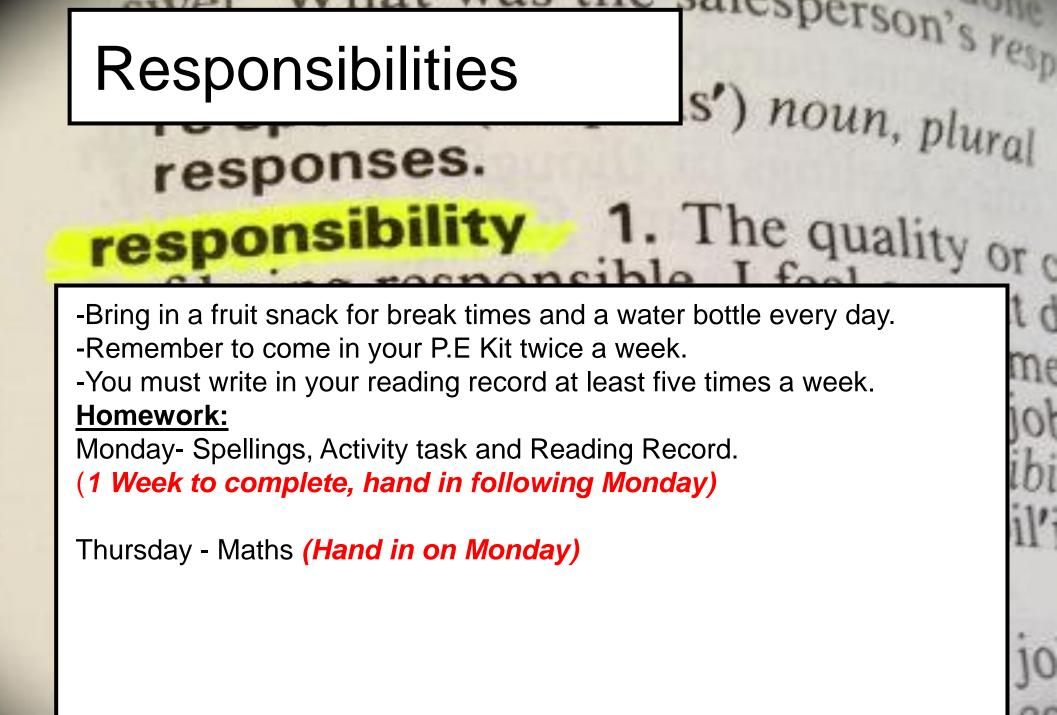


On your PPA P.E. day, you will wear your P.E. kit to school.

You will also wear your kit to school on your Games lesson day.







2. At

# Behaviour

You are now Year 4 and should be helpful and set an example to Year 3. You should act as role models to them.

IIIOCIANA

You need to move around the school quietly in your line order following any instructions given by your teacher.

In Year 4 you will to try to sort out small playtime problems yourself.

Playground problems that can't be solved, can be discussed with your teacher or they can be written down and put in the worries box.

# Our Welcome to Year 4 Display



We are a box of crayons each one of us unique but when we get together our classroom is complete



### What are we going to draw on our crayons?

Family/friends/pets

My hobbies















Step 1: Put your name on the back of your card Step 2: Decorate the middle of your crayon with pictures of your family, hobbies, favourite things and subjects pencil sketches first and then colour in Step 3: Colour the tip of the crayon and the squiggly lines with your favourite colour. Step 4: Describe your personality traits in the two lines at the top of the crayon.



Personality traits -kind, sporty, friendly ...

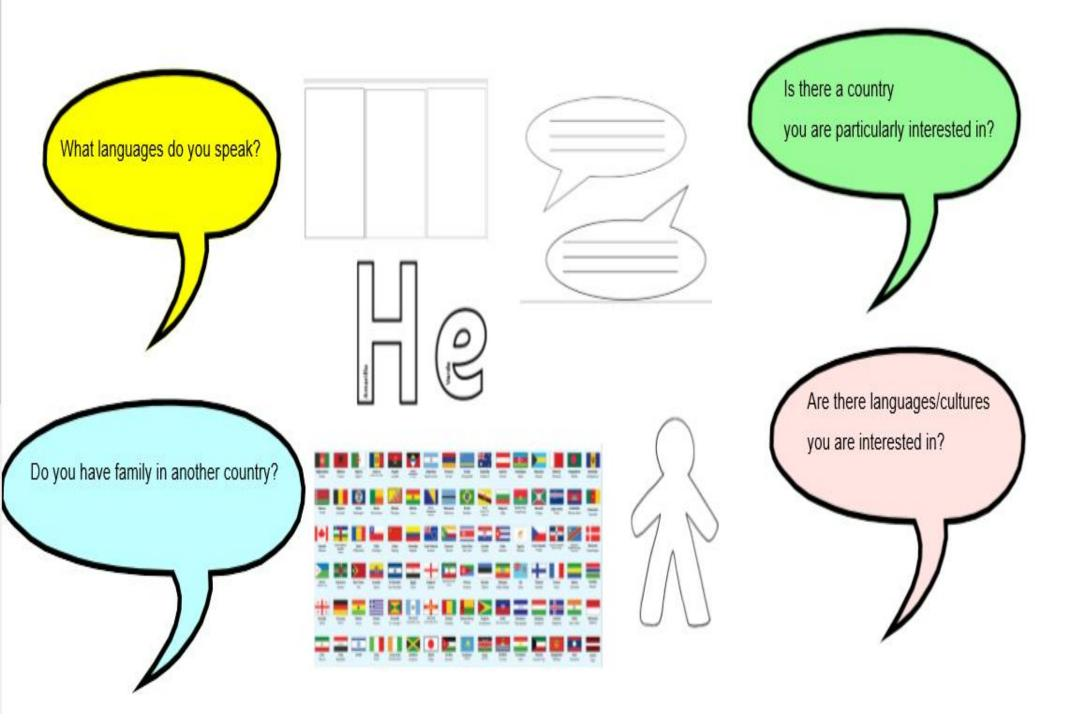
Favourite colour

Use your diagram to create pictures about yourself

Favourite colour

Your name and class

## If you finish we are going to create a languages display.



We look forward to teaching you all in September. Have a fantastic holiday.